



» Powerful all-in-one solution with analog and positioning built-in

» Flexible Ethernet connectivity

» Easy programming with Function Blocks

Think big... start small!

Omron's vast experience in the field of industrial automation has resulted in the creation of the right products for your applications, ranging from simple to more complex automation solutions. The CP1 family of micro programmable controllers provides you with a complete product line-up to automate a wide range of machines and perform many simple automation tasks, quickly and easily. Programming, configuration, and maintenance are all within the same software environment as other Omron PLCs. You are guaranteed the same high quality and reliability that you expect from any Omron product, ensuring that your equipment delivers continuous dependable performance.

Scalable solution

The CP1 family is scalable; this means that you can choose the products with the right level of sophistication to meet your automation needs in terms of functionality, flexibility and pricing. Each of the CP1 family models, the CP1E, CP1L and CP1H, offers the functionality required for complete machine control.

Benefits include:

- Easy expansion of I/O
- Fast and versatile communication
- Full positioning capabilities via ready-to-use function Blocks









CP1H • The Ultimate High-performance Micro PLC

Three types of CPU units are available to meet applications requiring advanced functionality:

- The CP1H-X standard units with 4 axes 100kHz pulse output and counters
- The CP1H-Y high-speed positioning units with 1MHz pulse output and counters
- The CP1H-XA built-in analog I/O units including standard pulse output and counters

CP1L / CP1L-E • The Standard Mid-range Micro PLC

Maximum cost effectiveness within a minimal product footprint. CPUs are selectable from 10 I/O to 60 I/O, with select models featuring built-in Ethernet and Analog Inputs. Additional I/O, Analog, and Communication expansion available.

CP1E • The Economy Class Micro PLC


Satisfying entry-level requirements for basic applications. Select CPUs from 10 I/O to 60 I/O with basic expandability.

Common Applications

- High-speed feeding and positioning applications
- Conveyor and Spindle speed control
- Pressure control and forming machines
- Multi-connection Ethernet HMI and third party printer or barcode reader applications
- Temperature control applications with PID Auto-tuning
- Function Block heavy programming using expanded memory
- Stand-alone 2-axis positioning control applications
- Intelligent remote I/O stations on larger serial network systems

Easy positioning, quick results

The CP1 family is the perfect choice for any application that requires positioning. Whether for conveyor control, point-to-point position control, or non-interpolated pick-and-place systems, the combination of high-speed pulse outputs, variable speed drive control and position feedback will provide all the functionality that you need for your application.





Omron's software is renowned for its ease of use and intuitive style and CX-One is no exception. For many standard functions Omron provides ready-to-use and tested Function Blocks that allow you to reduce your programming and testing time. With Function Blocks you achieve faster, easier and more structured programming that can also increase machine functionality. Ladder programming still remains the easiest language for many people to use, but for more complex mathematical calculations 'Structured Text' (ST) offers greater flexibility. These languages are supported in the CP1L and CP1H.



Flexible Embedded Ethernet connectivity

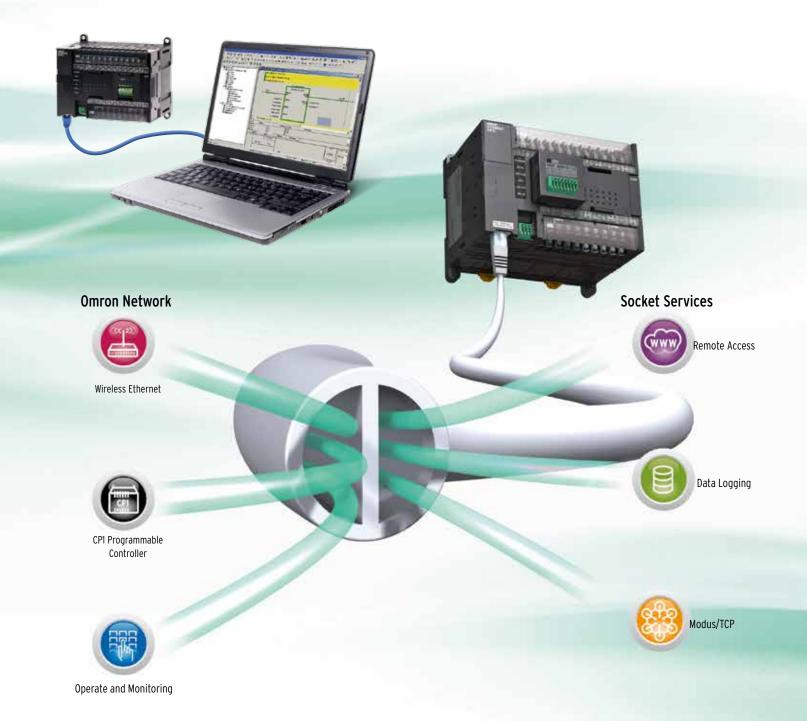
As simple and quick as USB!

Thanks to the CP1L-EM's or CP1L-EL's Automatic-Connect function, programming over Ethernet is as simple as using USB on the other models in the CP1 family. You no longer need to waste time adjusting the Ethernet settings on the PC, simply plug and connect, just like USB.

The Automatic-Connect function connects instantly over a default IP address to the CP1L, saving you valuable setup time.

Versatile communication

Omron's CP1L Ethernet models are equipped as standard with Socket Services. This facilitates the easy exchange of data with other Ethernet devices supporting a dedicated protocol. The Socket Services reduce effort and simplify programming and allow Ethernet protocols to be used directly from your programmable controller program. Ethernet can also be used for applications that require remote access functionality, such as a secure VPN connection with a standard router.



More options - greater possibilities!

More analog I/O

In addition to the two standard embedded analog inputs, Omron's CP1L with embedded Ethernet also supports three dedicated analog I/O option boards. These enable you to add extra analog inputs and outputs, and mixed inputs/outputs at minimum cost without the need for more cabinet space. With its analog I/O modules, auto-tuning PID function, the CP1 is ideal for accurate process control.

CP1 family features at a glance

- 10 to 60 I/O base models, expandable to 320 I/O points
- Digital, analog and temperature sensor I/O expansion units
- 4 to 6 high-speed encoder inputs and 2 to 4 high-speed pulse outputs
- Modbus Master feature for easy inverter or temperature control
- Analog I/O option boards and auto-tuning PID for accurate process control
- Optional boards for RS-232/RS-422/485/ Ethernet or LCD display
- Ladder diagram, Function Block or Structured Text programming
- Powerful instructions common within Omron's modular programmable controller series
- USB or Ethernet port no special cables needed
- No-Battery operation mode retains the program and data



CP1 Expansion Units



Note: The functions that are supported depend on the CPU model.

Select thexinptensioneGPUbforeryoungapplication CPU unit for your applicatio





					CP1E				N–type					
					E-type									
					CP1E -E10D	CP1E -E14DR-A	CP1E -E20DR-A	CP1E -E30DR-A	CP1E -E40DR-A	CP1E -N14D	CP1E -N20D	CP1E -NA20D	CP1E -N30D	CP1E -N40D
	Digital Inputs I/O		Digital I	Inputs	6	8	12	18	24	8	12	12	18	24
	Digital Output Removable Te		Digital	Outputs	4	6	8	12	16	6	8	8	12	16
			Remova	able Terminals	No					No				
	Total I/O Capa CP1W Expans		Total I/0	O Capacity	10	14	20	150	160	14	20	140	150	160
			CP1W E	Expansion Units	No			Yes (3 max.)		No		Yes (3 max.)		
	CJ–Series Special I/O and CPU Bus Units			No					No					
	Interrupt/Quic Counter Input			ot/Quick/ r Inputs	4 6					6				
	High-speed (peed Counter	5 (10 kHz max.)					2 (100 kHz max.) and 4 (10 kHz max.)				
	(transis	Pulse Outputs Pulse Outputs (transistor out models only) Pulse Outputs (transistor outputs models only)		No					2 axes (100 kHz max.)					
			Analog (embed		No					No		2 inputs, 1 output	No	
	(0–255) External Anak Settings Input		Analog (0–255	Adjuster 5)	Yes (2)					Yes (2)				
			Setting	al Analog s Input tion 1/256)	No					No				
Optional boa	Number of bo Optional supported boards		Numbe support	r of boards ted	0					0 1				
	Serial Commu (CP1W-CIF01		Serial C		No					No Yes				
	Ethernet (CP1W-CIF41 LCD Display (CP1W-DAM(Etherne (CP1W-	et -CIF41)	No				No		Yes			
			LCD Dis (CP1W-	splay -DAM01)	No					No				
	Analog I/O boards Analog I/O boards		I/O boards	No					No					
CPU	RS–232C por details Function Bloc (Ladder diagr:		Progran	mming port	USB					USB				
details			RS-23	2C port (embedded	No				Yes (1)					
				n Blocks support r diagrams or ST ge)	No					No				
	Processing Sr (minimum)		Process (minim	sing Speed um)	1.19 µs / Basic instruction, 7.9 µs / Special instruction			1.19 μs / Basic instruction, 7.9 μs / Special instruction						
	Program Capa		Prograr	n Capacity	2K steps	steps				8K steps				
	Data Memory Capacity		Data Memory Capacity		2K words				8K words					
	Memory Cass (CP1W–ME05		Memory Cassette (CP1W-ME05M)		No				No					
	Real-Time Cl		Real-Time Clock		No				Yes (with optional battery)					
	Battery		Battery		No				Optional					
	7-Segment C		7-Segment Display		No					No				
Relay Outputs	AC Power Sur Relay Outputs		AC Power Supply		CP1E -E10DR-A	CP1E -E14DR-A	CP1E -E20DR-A	CP1E -E30DR-A	CP1E -E40DR-A	CP1E -N14DR-A	CP1E -N20DR-A	CP1E -NA20DR-A	CP1E -N30DR-A	CP1E -N40DR-A
	DC Power Su		DC Pow	ver Supply	CP1E -E10DR-D	-	-	-	-	CP1E -N14DR-D	CP1E -N20DR-D	-	CP1E -N30DR-D	CP1E -N40DR-D
Transistor Outputs	r Sink AC Po Transistor Type Outputs DC Po	AC Po Transistor Outputs	Sink Type	AC Power Supply	CP1E -E10DT-A	-	-	-	-	CP1E -N14DT-A	CP1E -N20DT-A	-	CP1E -N30DT-A	CP1E -N40DT-A
			DC Power Supply		-	-	-	-	CP1E -N14DT-D	CP1E -N20DT-D	CP1E -NA20DT-D	CP1E -N30DT-D	CP1E -N40DT-D	
	Source Type		Source Type	AC Power Supply		_	-	-	-	CP1E -N14DT1-A	CP1E -N20DT1-A	_	CP1E -N30DT1-A	CP1E- N14DT1-A
	DC Po	. y pc	DC Power Supply		-	-	-	-	CP1E -N14DT1-D	CP1E -N20DT1-D	CP1E -NA20DT1-D	CP1E	CP1E -N40DT1-D	
Nata This			Saturdada Canada (1919)	- 1-1-0011-0	LL	DDWF4 VI - ALE	O-H - NH (ODACH)	OTTOOL 4 M = 1 = OD 4 LB	4011-1011-0	-N20011-0	14.20011-0	ע–ו ועטטוו	ט–וושטדוו	

Note: This table is a general according to the control of the cont





	CP1L L_type									CP1H			
				M-type			EL-type	EM-type					
	CP1L	CP1L	CP1L	CP1L	CP1L	CP1L	CP1L	CP1L	CP1L	CP1H	CP1H	CP1H	
	-L10D□-□	-L14D□-□	-□L20D□-□	M30D	M40D		-EL20D□-□	-EM30D□-□	_EM40D	_Y20DT_D	-X40D□-□	-XA40D□-[
	6	8	12	18	24	36	12	18	24	12	24	24	
	4	6	8	12	16	24	8	12	16	8	16	16	
	No			Yes			No	Yes		Yes			
	10	54	60	150	160	180	60	150	160	300	320	320	
	No	Yes (1 max.)		Yes (3 max.)			Yes (1 max.)	Yes (3 max.)		Yes (7 units or 15 output wor	r 15 input words / ds max.)		
	No	No					No			Yes (2 max.)			
	2	4	6				6			6	8		
	4 (100 kHz max.)							4 (100 kHz max.)			2 (100 kHz max.) and 2 Line—driver (1 MHz) 4 (100 kHz max.)		
	2 axes (100 kHz max.)						2 axes (100 kHz max.)			2 (100 kHz max.) and 2 Line—driver (1 MHz)	i i		
	No	No					2 inputs			No		4 inputs, 2 outputs	
	Yes (1)						No			Yes (1)			
	Yes (0-10V)				No	Yes (0–10V)							
	0	1		2			1	2		2			
	No	o Yes					Yes			Yes			
	No	No Yes								Yes			
	No	Yes					Yes			Yes			
	No						Yes			No			
	USB						Ethernet			USB			
	No						No			No			
	Yes						Yes			Yes			
							0.55 (0.11)						
	0.55 µs / Basi	c instruction, 4.1	μs / Special inst	ruction			0.55 μs / Basic instruction, 4.1 μs / Special instruction			0.10 μs / Basic instruction, 0.15 μs / Special instruction			
	5K steps	5K steps			10K steps			10K (+10K FB)	steps	20K steps	CUUII		
	10K words	10K words			32K words			32K words		32K words			
	Yes							Yes		Yes			
	Voc						Voc			Voc			
		Yes Yes					Yes Yes			Yes Yes			
	No CB11	CD1I	CD1I	CD1I	CD1I	CD1I	No			Yes	CD1U	CD1U	
	CP1L -L10DR-A	CP1L -L14DR-A	CP1L -L20DR-A	CP1L -M30DR-A	CP1L -M40DR-A	CP1L -M60DR-A	-	-	-	-	CP1H -X40DR-A	CP1H -XA40DR-A	
	CP1L -L10DR-D	CP1L -L14DR-D	CP1L -L20DR-D	CP1L -M30DR-D	CP1L -M40DR-D	CP1L -M60DR-D	CP1L -EL20DR-D	CP1L -EM30DR-D	CP1L -EM40DR-D	-		_	
	CP1L -L10DT-A	CP1L -L14DT-A	CP1L -L20DT-A	CP1L -M30DT-A	CP1L -M40DT-A	CP1L -M60DT-A	-	_	-	-	_	-	
	CP1L -L10DT-D	CP1L -L14DT-D	CP1L -L20DT-D	CP1L -M30DT-D	CP1L -M40DT-D	CP1L -M60DT-D	CP1L -EL20DT-D	CP1L -EM30DT-D	CP1L -EM40DT-D	CP1H -Y20DT-D	CP1H -X40DT-D	CP1H -XA40DT-D	
	-L1001-0 -	-L14D1-D	-L20D1-D	-M3001-D	-M4001-0		-EL2001-0	-EM30D1-D	—EM40D1—D	-Y2001-0 -	-X40D1-D -	-XA40D1-D	
	CD1I	CD11	CD1L	CD1I	CD1I	CD1I	CD1I	CD1I	CD11		CD1U	CD1U	
	CP1L -L10DT1-D	CP1L -L14DT1-D	CP1L -L20DT1-D	CP1L -M30DT1-D	CP1L -M40DT1-D	CP1L -M60DT1-D	CP1L -EL20DT1-D	CP1L -EM30DT1-D	CP1L -EM40DT1-D	-	CP1H -X40DT1-D	CP1H -XA40DT1-	

Expansion I/O Units



CP1W-8ED

DC inputs: 8

CP1W-8ER

Relay outputs: 8

CP1W-8ET

Transistor outputs (sinking): 8

CP1W-8ET1

Transistor outputs (sourcing): 8



CP1W-16ER

Relay outputs: 16

CP1W-16ET

Transistor outputs (sinking): 16

CP1W-16ET1

Transistor outputs (sourcing): 16

CP1W-20EDR1

DC inputs: 12 Relay outputs: 8



CP1W-20EDT

DC inputs: 12

Transistor outputs (sinking): 8

CP1W-20EDT1

DC inputs: 12

Transistor outputs (sourcing): 8

CP1W-32ER

Relay outputs: 32

CP1W-32ET

Transistor outputs (sinking): 32

CP1W-32ET1

Transistor outputs (sourcing): 32

CP1W-40EDR

DC inputs: 24 Relay outputs: 16

CP1W-40EDT

DC inputs: 24

Transistor outputs (sinking): 16

CP1W-40EDT1

CP1W-TS001

DC inputs: 24

Transistor outputs (sourcing): 16

Analog I/O Units



Analog Input Unit

CP1W-AD041

Analog inputs: 4 (resolution: 6,000)

CP1W-AD042

Analog inputs: 4 (resolution: 12,000)

Analog Output Unit

CP1W-DA021

Analog outputs: 2 (resolution: 6,000)

CP1W-DA041

Analog outputs: 4 (resolution: 6,000)

CP1W-DA042

Analog outputs: 4 (resolution: 12,000)

Temperature Sensor Unit



CP1W-TS003

Thermocouple inputs: 4

Thermocouple inputs: 2

Thermocouple inputs: 4

Analog inputs: 2

(instead of 2 thermocouple inputs)

12.000 resolution

CP1W-TS004

Thermocouple inputs: 12

CP1W-TS101

Platinum-resistance thermometer inputs: 2

CP1W-TS102

Platinum-resistance thermometer inputs: 4

Analog I/O Unit

Analog inputs: 2 (resolution: 6,000) Analog outputs: 1 (resolution: 6,000)

Analog inputs: 4 (resolution: 12,000) Analog outputs: 2 (resolution: 12,000)

CP1W-MAD44

Analog inputs: 4 (resolution: 12,000) Analog outputs: 4 (resolution: 12,000)

CompoBus/S I/O Link Unit



CP1W-SRT21

Inputs: 8 bits Outputs: 8 bits

Optional Boards



CP1W-CIF01 RS-232C



CP1W-CIF11 RS-422A/485 (15 m max.) (50 m max.)



CP1W-CIF12 RS-422A/485 (Isolated-type) (500 m max.)



CP1W-CIF41 Ethernet



CP1W-DAM01 Display 4 rows, 12 characters



CP1W-ADB21 Analog 2 inputs, 0-10 V, 0-20 mA



CP1W-DAB21V Analog 2 outputs, 0-10 V



CP1W-MAB221 Analog 2 inputs 0-10 V, 0-20 mA & 2 outputs 0-10 V

Memory Cassette



CP1W-ME05M 512K words

(upload/download program)

Battery Set



CP1W-BAT01 (for CP1E)

CJ Unit Adapter



CP1W-EXT01

CJ Unit adapter for use with CP1H. Includes CJ endplate.

I/O Connecting Cable



CP1W-CN811 Length: 80 cm

CP1W Expansion Units include I/O Connection Cables (in lengths of approx. 6 cm) for side-by-side connection.

Note: This table is a general overview only. For details, refer to the CP1E datasheet (Cat. No. P061), CP1L datasheet (Cat. No. P081) or CP1H datasheet (Cat. No. P080).

Software

Software	License	Media	Model
CX-One	Standard License, ** user	DVD	CXONE-AL**D-V4
	Upgrade License, ** user	DVD	CXONE-AL**D-V4-UP
	Standard License, ** user	CD	CXONE-AL**D-V4
	Upgrade License, ** user	CD	CXONE-AL**D-V4-UP
CX-One LITE	Standard License, 1 user	CD	CXONE-LT01C-V4
	Upgrade License, 1 user	CD	CXONE-LT01C-V4-UP

^{**} Indicates number of users, either 01, 03, 10, 30, 50, or XX (Site)

 ${\it CX-One\ LITE\ includes:\ CX-Programmer,\ CX-Designer,\ CX-Simulator,\ CX-Drive,}$

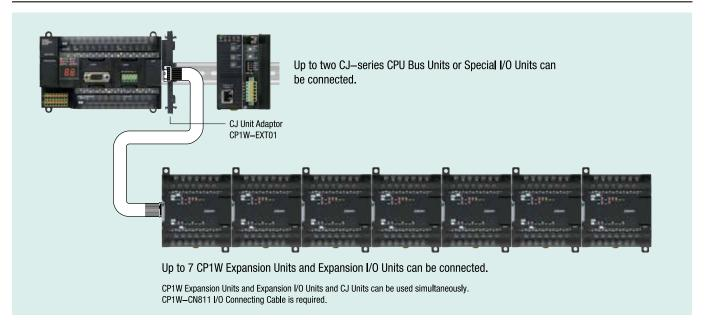
CX-Thermo, CX-Sensor, CX-Integrator, CX-Server, CX-ConfiguratorFDT, NV-Designer, FB/SAP, PLC Tools/Utilities.

Supported PLCs: CP1E, CP1L, CP1H, CPM1, CPM1A,

CPM2A, CPM2C, SRM1.

CX-One supported OS: Windows 7, Windows Vista® or Windows XP (SP3 or higher).

Using CJ-series units and CP1W units with the CP1H



CJ-Series Units for use with CP1H

Description	Unit Name	Model	Description	Unit Name	Model
Analog I/O and	Universal Analog Input Unit	CJ1W-AD04U	Motion/Position	Position Control Units	CJ1W-NC113
Control Units	Analog Input Unit	CJ1W-AD041-V1	Control Units		CJ1W-NC133
		CJ1W-AD042			CJ1W-NC213
		CJ1W-AD081-V1			CJ1W-NC233
	Analog Output Unit	CJ1W-DA021			CJ1W-NC413
		CJ1W-DA041			CJ1W-NC433
		CJ1W-DA042V		MECHATROLINK—II Position Control Unit	CJ1W-NCF71
		CJ1W-DA08V			CJ1W-NCF71-MA
		CJ1W-DA08C			CJ1W-NC271
	Analog Input/Output Unit	CJ1W-MAD42			CJ1W-NC471
	Universal analog Input Unit	CJ1W-PH41U		MECHATROLINK—II Motion Control Unit	CJ1W-MCH71
	Process Input Unit	CJ1W-PDC15	Communication	Serial Communication Units	CJ1W-SCU21-V1
	Thermocouple Input Unit	CJ1W-PTS15	Units		CJ1W-SCU22
		CJ1W-PTS51			CJ1W-SCU31-V1
	Resistance Thermometer Input Unit	CJ1W-PTS16			CJ1W-SCU32
		CJ1W-PTS52			CJ1W-SCU41-V1
	Temperature Control Loops,	CJ1W-TC001			CJ1W-SCU42
	Thermocouple Unit	CJ1W-TC002		Ethernet Unit	CJ1W-ETN21
		CJ1W-TC003		EtherNet/IP Unit	CJ1W-EIP21
		CJ1W-TC004		High-speed Data Logging Unit	CJ1W-SPU01-V2
	Temperature Control Loops, RTD	CJ1W-TC101		DeviceNet Master Unit	CJ1W-DRM21
		CJ1W-TC102		CompoNet Master Unit	CJ1W-CRM21
		CJ1W-TC103		CompoBus/S Master Unit	CJ1W-SRM21
		CJ1W-TC104		PROFINET I/O Controller Unit	CJ1W-PNT21
Motion/Position	SSI Input Unit	CJ1W-CTS21-E		PROFIBUS DP-V1 Master Unit	CJ1W-PRM21
Control Units	High-speed Counter Unit	CJ1W-CT021		PROFIBUS DP Slave Unit	CJ1W-PRT21
	4-Channel Counter Unit	CJ1W-CTL41-E		Controller Link Unit	CJ1W-CLK23
	24VDC Motor Control Unit	CJ1W-DCM11-E		CAN Communication Unit	CJ1W-CORT21
Windows is a register	ed trademark of Microsoft Corporation in the United St	ates and other countries	Control Units	RFID Sensor Controller Unit	CJ1W-V680C11

 $\label{thm:condition} \mbox{Windows is a registered trademark of Microsoft Corporation in the United States and other countries.}$

CJ1W-V680C12



OMRON AUTOMATION AND SAFETY • THE AMERICAS HEADQUARTERS • Schaumburg, IL USA • 847.843.7900 • 800.556.6766 • www.omron247.com

OMRON CANADA, INC. • HEAD OFFICE

Toronto, ON, Canada • 416.286.6465 • 866.986.6766 • www.omron247.com

OMRON ELECTRONICS DE MEXICO • HEAD OFFICE

México DF • 52.55.59.01.43.00 • 001.800.556.6766 • mela@omron.com

OMRON ELECTRONICS DE MEXICO • SALES OFFICE

Apodaca, N.L. • 52.81.11.56.99.20 • 001.800.556.6766 • mela@omron.com

OMRON ELETRÔNICA DO BRASIL LTDA • HEAD OFFICE

São Paulo, SP, Brasil • 55.11.2101.6300 • www.omron.com.br

OMRON ARGENTINA • SALES OFFICE

Cono Sur • 54.11.4783.5300

OMRON CHILE • SALES OFFICE

Santiago • 56.9.9917.3920

OTHER OMRON LATIN AMERICA SALES

54.11.4783.5300

OMRON EUROPE B.V. • Wegalaan 67-69, NL-2132 JD, Hoofddorp, The Netherlands. • Tel: +31 (0) 23 568 13 00 • Fax: +31 (0) 23 568 13 88 • www.industrial.omron.eu

Authorized Distributor:

Automation Control Systems

- Machine Automation Controllers (MAC) Programmable Controllers (PLC)
- Operator interfaces (HMI) Distributed I/O Software

Drives & Motion Controls

• Servo & AC Drives • Motion Controllers & Encoders

Temperature & Process Controllers

• Single and Multi-loop Controllers

Sensors & Vision

- Proximity Sensors Photoelectric Sensors Fiber-Optic Sensors
- Amplified Photomicrosensors Measurement Sensors
- Ultrasonic Sensors Vision Sensors RFID/Code Readers

Industrial Components

- Relays Pushbuttons & Indicators Limit and Basic Switches Timers
- Counters Metering Devices Power Supplies

Safety

- Laser Scanners Safety Mats Edges and Bumpers
- Programmable Safety Controllers Light Curtains Safety Relays
- Safety Interlock Switches



Note: Specifications are subject to change.

© 2015 Omron Electronics LLC

Printed in U.S.A.

